

# HAZARDOUS LOCATION

Chemical Processing • Industrial • Oil / Gas • Shipyards / Marine • Water Treatment

The LEHL1G2 is designed and listed for hazardous, marine, and wet locations. This product is ideal for replacing High Pressure Sodium (HPS) and Metal Halide (MH) fixtures for increased energy savings and maintenance.



LEHL1G2



1 SERIES	2 SOURCE	3 VOLTAGE	4 CCT	5 OPTICS / BEAM	6 LENS	7 COLOR
LEHL1G2	L1: 35W (V1 only) L2: 40W (V2 only) L3: 45W (V1 only) L4: 55W (V1 only) L5: 60W (V2 only) L6: 65W (V1 only)	V1: 120-277VAC (50/60Hz) V2: 347-480VAC (50/60Hz)	3: 3,000K 4: 4,000K 5: 5,000K	V120: 120° TYPE V V60*: 60° TYPE V *Clear Glass Only	C: Clear D: Diffused DL: Diffused Drop Lens	PG: Gray

### **CERTIFICATIONS**

UL844 / CSA-C22.2 No.137 (Hazardous)

CI D2, Grps A,B,C,D CII D1, Grps E,F,G

CII D2, Grps F,G

CIII

Simultaneous Presence

T-Codes: CID2=T4A / CIID1=T5 / CIID2=T5

UL1598 / CSA-C22.2 No.250 (Wet/Damp)

UL1598A (Marine Outside)

Lumen Maintenance (L70) >54,000 hrs. (reported)

CRI >70

-40°C to 60°C Ambient

NEMA 3 and NEMA 4X

IP66 FCC

### CONSTRUCTION

Copper-free cast aluminum housing

Powder coat gray

All exposed fasteners are stainless steel (SS316)

(5) 3/4" NPT Hubs

Weight: 11 lbs.

### **ELECTRICAL**

120-277 / 347-480VAC

10Kv surge protector built in - Standard

3Ft 3-Wire whip standard, factory installed

## **FEATURES**

High lumen output up to 150 Lm/W

0-10V Dimming

5G Vibration Rating

Thermal shock and impact resistant lens

Mounting: Wall (Flood), Stanchion, Ceiling, Pendent, Pole

5 Year Warranty

### **PERFORMANCE**

					Lumen Output* (Lm)			
Source	Voltage (VAC) 50/60Hz	Input Current (A)	Wattage (W)	ССТ	Clear Lens 120°	Clear Lens 60°	Diffused Lens 120°	Drop Lens 120°
				3,000K	5,070	5,270	4,550	4,580
L1	120-277	.2913	35	4,000K	5,280	5.490	4.740	4,770
				5,000K	5,200	5,490	4,740	4,770
				3,000K	6,115	6,440	5,500	5,530
L2	347-480	.1208	40	4,000K	6,370	6,710	5,730	5,760
				5,000K				
				3,000K	6,480	6,770	5,830	5,820
L3	120-277	.3816	45	4,000K	0.750	7.050	0.070	0.000
				5,000K	6,750	7,050	6,070	6,060
				3,000K	8,440	8,900	7,590	7,580
L4	120-277	.4520	55	4,000K	9 700	9.270	7.010	7 000
				5,000K	8,790	9,270	7,910	7,900
				3,000K	9,740	10,220	8,640	8,720
L5	347-480	.1713	60	4,000K	10,150	10,650	9,000	9,080
				5,000K				
				3,000K	10,330	10,870	9,250	9,240
L6	120-277	.5423	65	4,000K	40.700	44 200	0.040	0.020
				5,000K	10,760	11,320	9,640	9,630









# LEHL1G2

# **HAZARDOUS LOCATION**

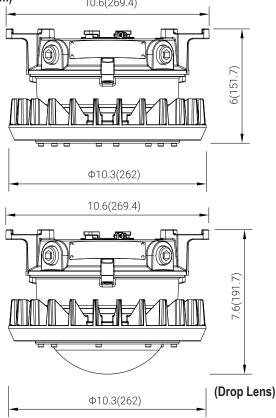
Chemical Processing • Industrial • Oil / Gas • Shipyards / Marine • Water Treatment



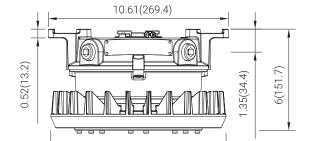
UNIVERSAL MOUNTING ACCESSORIES (Field Installed, Order Separately)					
Part Number	Description				
WL90-M	Wall Mount - 90° Gray Painted A356 Aluminum AL				
WL25-M	Wall Mount - 25° Gray Painted A356 Aluminum AL				
SN2503	Stanchion Mount - 25°: 1.25" NPT Gray Painted A356 Aluminum AL				
SN2504	Stanchion Mount - 25°: 1.50" NPT Gray Painted A356 Aluminum AL				
SN9003	Stanchion Mount - 90°: 1.25" NPT Gray Painted A356 Aluminum AL				
SN9004	Stanchion Mount - 90°: 1.50" NPT Gray Painted A356 Aluminum AL	,III			
UB01	U-Bracket 304 Stainless Steel				
	Slip Fitter Mount Bracket (Powder Coated Grey)				
SN01	Fits 2 3/8" (60mm) Outside Diameter Stanchion (non-adjustable) Includes 316SS Hardware Note: Requires UB01 U-Bracket				

ACCESSORIES - (Field Installed, Order Separately)					
Part Number	Description				
WG02	Stainless steel wire guard (flat lens) (SS304)				
WG06	Stainless steel wire guard (Diffused drop lens) (SS304)				
VIS-25	Visor 25°, Aluminium alloy, Powder Coated Grey				
VIS-90	Visor 90°, Aluminium alloy, Powder Coated Grey				
PH01	Pendant Hook w/ 3/4" NPT Stainless Steel 316 33mm / 1.3in Eye Diameter	8			
PC01	Pole Mount Pipe Clamp Kit (Requires UB01) Stainless Steel 1-7/8" Dia. Includes: 2 Clamps				
PC02	Pole Mount Pipe Clamp Kit (Requires UB01 Stainless Steel 2-3/8" Dia. Includes: 2 Clamps				
COGL-03	3ft Cord with pre-installed gland. Rated for	CID2 only.			
COGL-10	10ft Cord with pre-installed gland. Rated for	or CID2 only.			

# DIMENSIONS Pendant Unit: in(mm) 10.6(269.4)

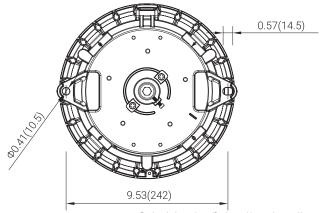


1-800-854-0021 www.ldpi-inc.com LDPI® is a registered trademark of LDPI, Inc. © LDPI, Inc.



Ф10.3(262)

Ceiling





# LEHL1G2

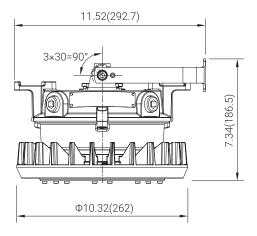
# HAZARDOUS LOCATION

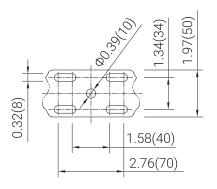
Chemical Processing • Industrial • Oil / Gas • Shipyards / Marine • Water Treatment

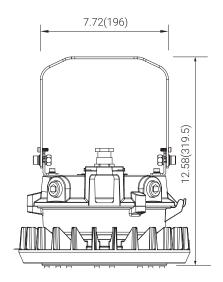
# **DIMENSIONS**

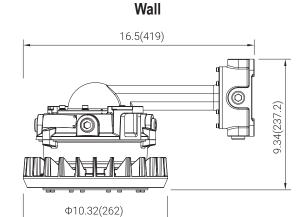
Unit: in(mm)

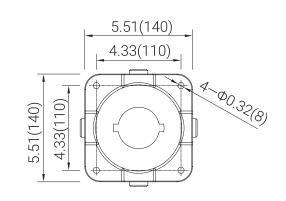
# Yoke

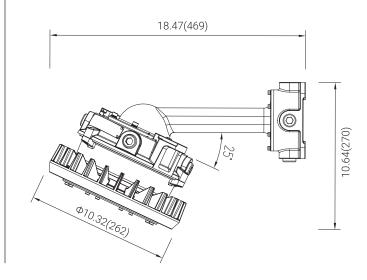














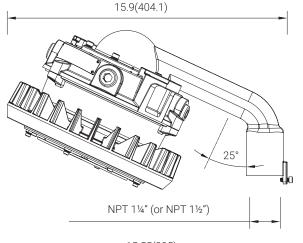
# LEHL1G2

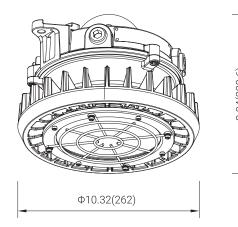
# HAZARDOUS LOCATION

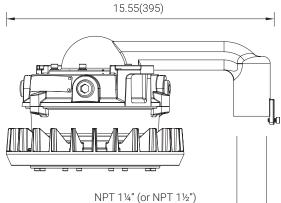
Chemical Processing • Industrial • Oil / Gas • Shipyards / Marine • Water Treatment

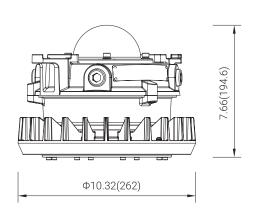
# **DIMENSIONS**











# Slip Fitter / Pole 17.5(444.6) 3×30=90° 6 22(158) (G0)(EL + H) 2-3/8" (60mm) 0.D. (S.Z) (S.Z)

